## Financial 2021 Performance

|--|

вот 6,078.25 мішол 33.299







#### Leases, Loans & Advances










Total	Deposit	Balance

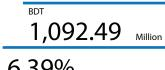
BDT 4,820.12 Million

**39.57%** Growth vs 2020



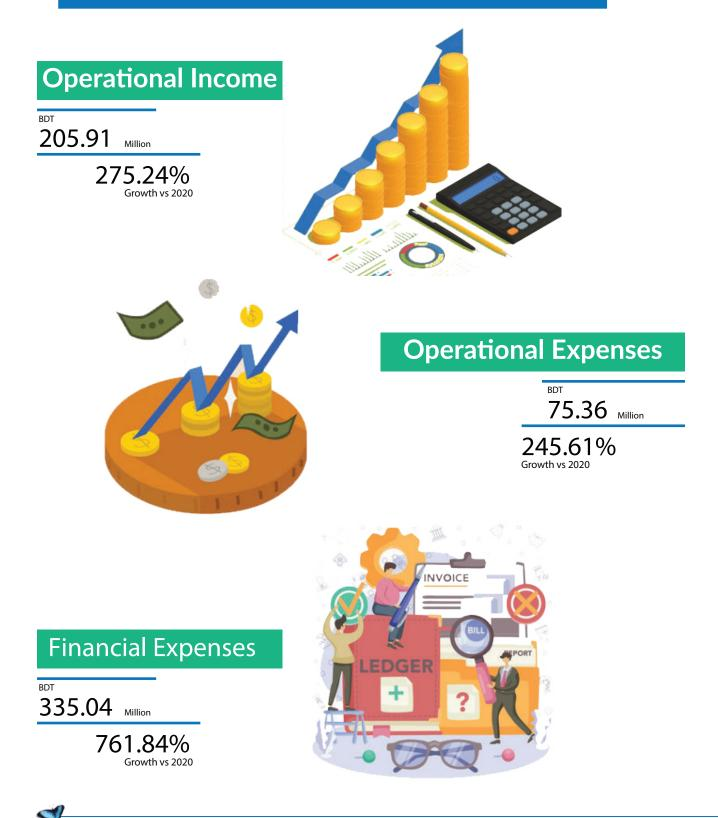


### Total Shareholders' Equity



6.39% Growth vs 2020

# Operational 2021 Performance









#### **Net Profit After Tax**

BDT 72.96 Million

273.58% Growth vs 2020